

2012
Chevrolet



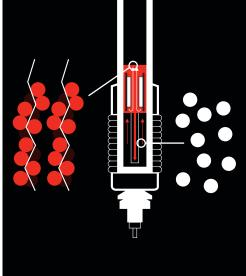




MAGNETO-RHEOLOGICAL SHOCKS:

ELECTROMAGNETICALLY CONTROLLED SHOCKS THAT ADAPT TO ROAD CONDITIONS

Watch Chevy engineers track-tuning the Magnetic Ride Control suspension at zlimagneticride.chevrolet.com.



AGNETIC FIELD

PARTICLES ALIGNED

NO MAGNETIC FIELD

PARTICLES RANDOMLY DISPERSED

MAGNETIC RIDE CONTROL DRIVING CALIBRATIONS

ZL1 offers three selectable calibrations: TOUR mode for normal city and highway driving, SPORT mode for road conditions that demand more control and TRACK mode for the most challenging handling conditions, such as a road course.



STICK AND GRAB

PERFORMANCE TRACTION MANAGEMENT (PTM) is an advanced system that integrates the Magnetic Ride Control, Launch Control with manual transmission, Traction Control and Active Handling Systems to work in harmony for racetrack performance and consistency.

5 PTM MODES

MODE 1

Traction: **WET**Active Handling: On
Suspension Mode: Tour

MODE 2

Traction: DRY
Active Handling: On
Suspension Mode: Tour

MODE 3

Traction: SPORT 1
Active Handling: On
Suspension Mode: Sport

MODE 4

Traction: SPORT 2

Active Handling: Off
Suspension Mode: Sport

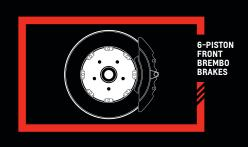
MODE 5

Traction: RACE
Active Handling: Off
Suspension Mode: Track



STOPPING POWER

ZL1 features a robust BREMBO® BRAKE SYSTEM composed of six-piston (front), four-piston (rear) and two-piece rotors (14.6" front and 14.4" rear)—the largest rotors ever fitted to a Camaro. It's engineered to stand up to repeated high-speed stops and provide excellent fade resistance.





NÜRBURGRING XTENSIVELY

EXTENSIVELY TRACK TESTED

To wear the ZL1 badge, you've got to own the track. We tested it on many, including the most challenging racetrack in the world: NÜRBURGRING.

07:41.27

"This car brings the latest and greatest of everything, all proven on the most demanding tracks around the world."

TONY ROMA ZL1 PERFORMANCE ENGINEERING MANAGER





The all-aluminum 6.2L SUPERCHARGED V8 ENGINE with intercooled Eaton supercharger delivers the blinding acceleration of 580 HORSEPOWER and 556 LB.-FT. OF TORQUE.

THE 6-SPEED MANUAL TRANSMISSION WITH SHORT-THROW SHIFTER offers an unfiltered connection to the heart of the machine.

The available HYDRAMATIC 6L90 AUTOMATIC TRANSMISSION is unique to ZL1 and built to handle the massive power of the engine. STEERING WHEEL PADDLE SHIFTERS allow for quick gear changes. For extreme performance driving, you can engage the upshift algorithm in TAPSHIFT® MODE. It reduces delay time, allowing for aggressive tap downshifts and upshifts.

The muscular sound of the **DUAL MODE EXHAUST** adjusts with engine rpm to make the presence of your ZL1 known.












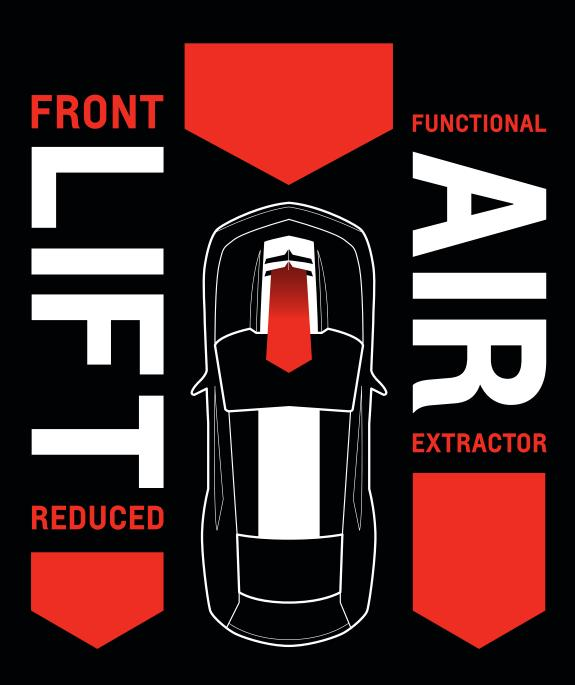








CREATE DOWNFORCE



FUNCTIONAL HOOD AIR EXTRACTOR

Allows air entering from the lower grille to escape from the hood, reducing lift.

LOWER SPLITTER

Significantly reduces front lift and forces air through the lower grille.

SINGLE-PIECE ROCKERS WITH WHEEL EXTENSIONS

Aero-design helps keep ZL1 down to balance power.

REAR SPOILER

Taller and wider than the SS spoiler, it helps with downforce while minimizing drag.

BRAKE DUCTS AND BELLY PAN

Cooling ducts route air from the front fascia to the Brembo® brake rotors and calipers. The belly pan in the underbody helps reduce front lift and provides extra cooling for underbody components.

Learn more about the ZL1 features that create downforce at zl1aerodynamics.chevrolet.com.









1 FOUR-PACK AUXILIARY GAUGES WITH BOOST READOUT Provide key performance information at a glance.

2 HEAD-UP DISPLAY

Puts a transparent readout of miles per hour and lateral g data right on the windshield. It also has shift lights staged with increasing engine speed to help you execute perfectly timed shifts while staying focused on the road ahead.

3 ZL1 LOGO EMBROIDERY

Embellishes both front head restraints and complements the high-performance look of the red stitching.

1 Go to gm.com/bluetooth to find out which phones are compatible with the vehicle.
2 Requires a subscription sold separately by SiriusXM after trial period. Available only in the 48 contiguous United States and Washington, D.C. Visit siriusxm.com for details.
3 Visit onstar.com for coverage map, details and system limitations. Services vary by model and conditions. 4 Not compatible with all devices. 5 iPod is a registered trademark of Apple Inc., registered in the U.S. and other countries.

FLAT-BOTTOM STEERING WHEEL

Provides ample room for heel/toe operation. Also makes it easy to get in and out.

WHEEL-MOUNTED CONTROLS AND BLUETOOTH® WIRELESS TECHNOLOGY¹ FOR SELECT PHONES Allow you to connect with music and calls without taking your hands off the wheel.

BOSTON ACOUSTICS® PREMIUM NINE-SPEAKER SOUND SYSTEM

Kicks out 245 watts of your favorite tracks or channels.

SIRIUSXM SATELLITE RADIO 2

12-month trial subscription included.

ONSTAR® TURN-BY-TURN NAVIGATION³

Reads upcoming turns and street names aloud and displays them on the Driver Information Center. Standard for the first six months.

SUEDED MICROFIBER

Standard on seat inserts and available on the flat-bottom steering wheel and shifter, it helps increase friction for a more connected feel, especially when cornering.

STANDARD USB PORT⁴

Hidden in the center console, it lets you connect your iPod®5 or flash drive and rock your favorite tracks.

FOOT PEDALS WITH STAINLESS TRIM

 $\label{eq:exclusively} Exclusively on ZL1.$



SINFUL HEAVEN

2013 CAMARO ZL1 CONVERTIBLE AVAILABLE SUMMER 2012

The ZL1 Convertible will combine all the performance features and style of the coupe with a top you can drop in 18 seconds with the push of a button.





PERFORMANCE

ENGINE

6.2L LSA Supercharged V8, aluminum block and heads

BORE AND STROKE

4.06 x 3.62

COMPRESSION RATIO

9.1:1

HORSEPOWER

580 @ 6000 rpm

TORQUE

556 lb.-ft. @ 4200 rpm

REDLINE

6200 rpm

AXLE RATIO

3.73:1 manual; 3.23:1 automatic

0 TO 60

4.0 seconds (manual), 3.9 seconds (automatic)

QUARTER MILE

12.1 seconds @ 119 mph (manual), 12.0 seconds @ 119 mph (automatic)

SKID PAD

(Maximum Lateral Acceleration) 1.0 g

TOP SPEED

180 mph (manual), 184 mph (automatic)

NÜRBURGRING LAP TIME

7:41.27

BRAKING SYSTEM

Front two-piece 14.6" rotors with Brembo* 6-piston calipers and rear one-piece 14.4" rotors with Brembo 4-piston calipers with four-wheel ABS

BRAKING DISTANCE

60 to 0 in 126 ft.

CURB WEIGHT

4,120 lbs.

POWER-TO-WEIGHT

7.1:1 (curb weight/horsepower)

WHEELS

20"x10" forged aluminum front and 20"x11" forged aluminum rear

TIRES

Goodyear Eagle Fl Supercar Gen 2 (P285/35ZR20 front, P305/35ZR20 rear)

WEIGHT DISTRIBUTION

52.4/47.6

DRAG COEFFICIENT

0.387

EPA-ESTIMATED FUEL ECONOMY

(MPG city/highway) 14/19 manual; 12/18 automatic

MAXIMUM HIGHWAY CRUISING RANGE

361 miles (manual), 342 miles (automatic)













SPECIFICATIONS


EXTERIOR

Hood: Aluminum with carbon-fiber black painted insert	
Hood: Aluminum with exposed carbon-fiber weave insert	
Body-color roof ditch molding and shark fin antenna	
Fascias: Front and rear, with front splitter and rear air diffuser	
Foglamps	-
Headlamps: High-intensity discharge with integral halo rings	
Mirrors: Heated, power-adjustable, body-color, driver-side auto-dimming	
Stripe: Exterior, roof and decklid in Black	
Stripe: Exterior, roof and decklid in Dark Gray	\Box^2
ENGINES/CHASSIS	
Brakes: Four-wheel disc w/ABS; ventilated two-piece front and one-piece rear rotors;	
Brembo six-piston fixed aluminum front and four-piston rear calipers	_
Engine: 6.2L Supercharged Gen IV V8 small block	
Performance Traction Management (PTM)	
Steering: Electric Power Steering (EPS) assist	
Suspension: Revised tuning with Magnetic Ride Control with Sport, Tour and Track modes	
Transmission: 6-speed automatic with overdrive;	
includes steering wheel-mounted TAPshift® controls	
Transmission: 6-speed manual with short-throw shifter	
SAFETY & SECURITY	
Air bags: 3 Dual-stage frontal and side-impact for driver and front passenger (includes Passenger Sensing System); head-curtain side-impact for front	
and rear outboard seating position	
Daytime Running Lamps (DRL)	
Head-Up Display (HUD)	
OnStar Directions & Connections ⁴ with Automatic Crash Response,	
for the first six months	-
StabiliTrak® Electronic Stability Control System with Brake Assist	•
INTERIOR	
Air conditioning: Single-zone, manual	
Bluetooth® wireless technology ⁵ for select phones	-
Cruise Control: Electronic with Set and Resume Speed	
Lighting: Center-mounted dome and rear reading lamps	
Driver Information Center (DIC): Driver customization, warning messages,	
Oil-life monitor, compass, trip odometer, includes display for PTM modes	
Instrumentation: Auxiliary, includes supercharger boost gauge	
Lighting: Red, interior accent	
Rear Vision Package: Includes rear vision camera, inside auto-dimming rearview mirror with rear vision camera display and rear park assist	•
Remote Keyless Entry	-
Remote Vehicle Starter System	□6
Shifter: Sueded Microfiber	
Steering wheel: Leather-wrapped, flat bottom with audio and cruise controls	
Steering wheel: Sueded microfiber-wrapped	□7
Sueded Microfiber Package: Includes steering wheel, shift knob and shift boot (with manual transmission)	
Sunroof	
Windows; power with Express-Down feature	
	_

■ STANDARD □ AVAILABLE

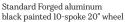
SEATING

COLORS



WHEELS







Available Forged aluminum bright 5-spoke 20" wheel

IMPORTANT INFORMATION

100,000-MILE/5-YEAR TRANSFERABLE POWERTRAIN LIMITED WARRANTY. Every 2012 Chevy passenger car, light-duty truck, SUV and crossover comes with a 100,000-mile/5-year (whichever comes first) transferable Powertrain Limited Warranty. Plus, you get 100,000 miles/5 years (whichever comes first) of the 24/7 Roadside Assistance Program, the Courtesy Transportation Program, and much more. See dealer for details.

NEW VEHICLE LIMITED WARRANTY. GM vehicles registered in the U.S.A. are covered for 36,000 miles/3 years (whichever comes first). The complete vehicle is covered, including tires, towing to your nearest Chevrolet dealership and cosmetic corrosion resulting from defects. Repairs will be made to correct any vehicle defect, and most warranty repairs will be made at no charge. In addition, rust-through corrosion will be covered for 100,000 miles/6 years (whichever comes first). See dealer for details.

ENGINES. Chevrolet products are equipped with engines produced by GM Powertrain or other suppliers to GM worldwide. The engines in Chevrolet products may also be used in other GM makes and models.

ASSEMBLY. Chevrolet vehicles and their components are assembled or produced by different operating units of General Motors, its subsidiaries or suppliers to GM worldwide. We sometimes find it necessary to produce Chevrolet vehicles with different or differently sourced components than originally scheduled. Since some options may be unavailable when your vehicle is assembled, we suggest you verify that your vehicle includes the equipment you ordered and that, if there were changes, they are acceptable to you.

ONSTAR. On Star services require vehicle electrical system (including battery), wireless service and GPS satellite signals to be available and operating for features to function properly. On Star acts as a link to existing emergency service providers. Subscription Service Agreement required. Call 1-888-40NSTAR (1-888-466-7827) or visit onstar.com for On Star Terms and Conditions, Privacy Policy, details and system limitations.

A NOTE ON CHILD SAFETY. Always use safety belts and the correct restraint for your child's age and size. Even in vehicles equipped with the Passenger Sensing System, children are safer when properly secured in a rear seat in the appropriate infant, child or booster seat. Never place a rear-facing infant restraint in the front seat of any vehicle equipped with a passenger air bag. See the Owner's Manual and child safety seat instructions for more safety information.

IMPORTANT WORDS ABOUT THIS CATALOG. We have tried to make this catalog comprehensive and factual. We reserve the right, however, to make changes at any time, without notice, in prices, colors, materials, equipment, specifications, models and availability. Specifications, dimensions, measurements, ratings and other numbers in this catalog and other printed materials provided at the dealership or affixed to vehicles are approximations based on design and engineering drawings, prototypes and laboratory tests. Your vehicle may differ due to variations in manufacture and equipment. Since some information may have been updated since the time of printing, please check with your Chevrolet dealer for complete details. Chevrolet reserves the right to lengthen or shorten the model year for any product for any reason or to start and end model years at different times. Certain vehicle features may lose their usefulness over time due to obsolescence from technological changes. Unless otherwise noted, all claims based on GM Sport Car segment and latest available competitive information. Excludes other GM vehicles.

TIRES. Camaro ZL1 is equipped with summer-only tires that tend to wear faster and are more susceptible to damage from road hazards or curb impact than standard profile tires. This type of damage is not covered by the GM New Vehicle Limited Warranty. See your dealer for proper tire selection.

SPARE TIRE INFORMATION. There is no standard jack or spare tire in the 2012 Chevrolet Camaro ZL1. Your vehicle has a tire sealant and compressor kit that uses a liquid tire sealant to temporarily seal up to a one-quarter-inch puncture in the tread area of the tire. After using the tire inflator kit, it is recommended that you take the tire to an authorized retailer for inspection and repair as soon as possible, but at least within 100 miles of driving. The tire sealant cannot seal and inflate sidewall damage, punctures larger than one-quarter inch. or a tire that has unseated from the wheel. The sealant can only be used on one tire and for one time before its expiration date.

CHEVY.COM. Offers shopping tools such as Chevy vehicle information, Build and Price, Find a Vehicle, Request Info, Email Sign-Up, Compare Vehicles, Financial Tools...and much more.

24-HOUR ROADSIDE ASSISTANCE PROGRAM (1-800-CHEV-USA). Chevrolet Roadside Assistance provides you with the following services for 100,000 miles/5 years (whichever comes first): Emergency Towing (to closest Chevy dealer from a legal roadway), Lockout Service (for keys locked inside vehicle), Fuel Delivery (\$5 worth of fuel delivered on the road) and Jump Starts (at home or on the road). For specific terms and conditions, please contact your Chevrolet Roadside Assistance advisor at 1-800-243-8872. Some services may incur costs.

OWNER SERVICES. Chevrolet is committed to enhancing the ownership experience through a wide array of programs. For more information about 24-hour Roadside Assistance, Courtesy Transportation, Customer Assistance Center, Chevy Safety, marketing and incentives, visit chevy.com.

CHEVY.COM/SAFETY. Chevrolet is committed to keeping you and your family safe—from the start of your journey to your destination. That's why every Chevrolet is designed with a comprehensive list of safety and security features to help give you peace of mind.

GM, the GM Logo, Chevrolet, the Chevrolet Logo and the slogans, emblems, vehicle model names, vehicle body designs and other marks appearing in this catalog are the trademarks and/or service marks of General Motors, its subsidiaries, affiliates or licensors. ©2011 OnStar. All rights reserved. SiriusXM and all related marks and logos are trademarks of SiriusXM Radio Inc. and its subsidiaries. The Bluetooth word mark is a registered trademark owned by Bluetooth SIG, Inc., and any use of such mark by Chevrolet is under license. Brembo is a registered trademark of Brembo S.p.A. and Boston Acoustics is a registered trademark of Boston Acoustics Inc. ©2011 General Motors. All rights reserved. January 2012

OWNERSHIP EXTRAS

























